AEROSPACE EDDY CURRENT FLAW DETECTORS

AEROCHECK2 SINGLE FREQUENCY AEROCHECK+ DUAL FREQUENCY



- Advanced features including Conductivity & Auto-mix, Loop, Guides and Trace
- Large, crisp, daylight readable display
- User friendly interface and ergonomic lightweight design
- Rotary capabilities as standard
- **Industry standard probe connectors**
- Eight hour battery life
- Rapid 2.5 Hour charging time
- Two-year warranty



36,

The AeroCheck Flaw Detector offers the very best in Eddy Current performance with rotary inspection capabilities as standard.

INDUSTRY STANDARD PROBE CONNECTORS

The AEROCHECK series uses a wide range of eddy current probes meeting all the needs of the aerospace eddy current inspector. Absolute, Bridge and Reflection connected probes can use the industry standard 12 Way LEMO Connector. A LEMO 00 Connector is also provided for simpler connection of Absolute probes.



WIDE FREQUENCY RANGE

The single frequency AEROCHECK2 has a frequency range of 10Hz to 20MHz, whereas the dual frequency AEROCHECK+ offers 10Hz -12.8MHz, ensuring a diverse range of real world applications can be met.

Area of Inspection: Fasteners Probe: Low Frequency, Slider

Window Frames Probe: High & Low Frequency, Rotary

WORKS THE WAY YOU DO!



The AEROCHECK series has the ability to be used in left and right-handed mode; thanks to the "Auto Flip" function. This is especially useful if the operator is inspecting in a restricted area like the Engine Mounts.

Area of Inspection: Engine Mounts

Probe: Surface

Engine Blades & Discs Probe: High Frequency

Area of Inspection: Wing Surface & Hinges

Probe: High & Low Frequency

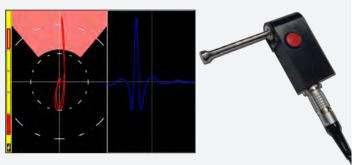
LIGHTWEIGHT, RUGGED, "SURE GRIP" & ENHANCED PROTECTION

Weighing just 1.2kg (2.7lbs), housed in a tough aluminium alloy Mg Si 0.5 powder-coated outer case and fitted with rubber feet to aid grip, the AEROCHECK is as stable on a wing of an aircraft as it is on a laboratory bench.

Both Instruments have two integrated moulded "Sure Grip" handles on the rear of the case.

The AEROCHECK series has enhanced durability through a fully-fitted, custom-designed outer "protective boot" and integral hand-strap for even greater strength and easier grip in use.





ROTARY CAPABILITIES AS STANDARD

The AEROCHECK series includes rotary capabilities as standard and can be used with the ETHER Mercury (mini) ARD002, Hocking 33A100 or the Rohmann MR3/SR1 and SR2 Drives (with special adapter cable).

Area of Inspection: Door Access Points & Window

Probe: Rotary

DAYLIGHT READABLE, CLEAR, LARGE, CONFIGURABLE COLOUR SCREEN

The Aerocheck series has a large 14.5cm (5.7 Inches) LCD Colour Screen of 640 x 480 pixels providing the Operator with excellent signal resolution and presentation and with the choice of configuring their own colour schemes and display types. It is easy to optimise the screen presentation regardless of the light conditions and it is possible to view a choice of up to two Spot, Time-Base, Waterfall or Meter display types.

Not all NDT inspection on aircraft takes place in the comfort of an aircraft hangar so the daylight readable display is easily viewable outdoors.

Area of Inspection: Bulkhead

Probe: Low Frequency



Area of Inspection: Horizontal Stabilisers Probe: High & Low Frequency

RECORD AND REPLAY

Up to 164 seconds of live data may be recorded in real-time and then played back either on the instrument or on a PC using the desktop application ETHERANALYSER for subsequent analysis and review. The recorded data may be further optimised by adjusting many settings including Phase, Gain, Filters, Display and Spot position.

Wheels, Wheel Brakes, Landing Gear Probe: High Frequency, Rotary

Area of Inspection: Fuselage Probe: Surface & Sub-Surface



EASY TO USE MENUS & ICON SYSTEM

The AEROCHECK series menu system is simple and fast to navigate with the ability to add individually selectable soft key menu items to the sidebar as recognisable icons for rapid function access and a "quick-setting menu" for easy set-up, review and adjustment.

A X ⇒ 8.0 kHz

With four operator-selectable soft keys and a fifth slot for the last menu function used, Technicians can quickly modify the system with their preferences. Each saved instrument setting can be associated with a unique, single press set of quick access soft keys. There are also two front panel hard keys that can be readily programmed for rapid single press access to frequently used functions.



ALL POSSIBLE APPLICATIONS COVERED!

The AeroCheck2 and AeroCheck+ offer maximum flexibility when deciding which features are needed for your application. As well as the hand-held WeldCheck & AeroCheck series, the range also includes the Victor 2.2D for inline component testing solutions.

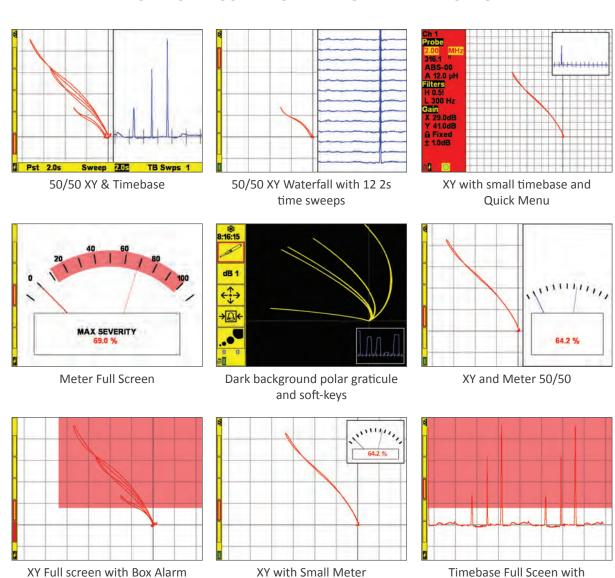
KEY DIFFERENCES

FEATURES

1ENT		ROTARY	DATA RECORDING	DUAL FREQUENCY WITH AUTO-MIX	CONDUCTIVITY	GUIDES	LOOP	TRACE	ENHANCED PROTECTION	FREQUENCY
QUIPN	AEROCHECK2	•	•			•	•	•	•	10Hz-20MHz
ш	AEROCHECK+	•	•	•	•	•	•	•	•	10Hz-12.8MHz

= As Standard

EXCEPTIONAL SCREEN CLARITY FOR ANY APPLICATION



level arm

The AEROCHECK+ offers all the great features of the AEROCHECK2 and in addition Dual Frequency and Conductivity Measurement.

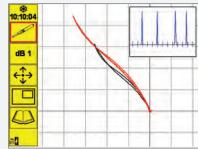
ADVANCED FEATURES



GUIDES FEATURE:

"Guides" allows the user to display a slide show that can be created easily with commonly used desktop software. Instructions, tutorials

and procedures for an inspection can be added to the AEROCHECK+ very quickly and the NDT inspector can easily switch between the inspection itself and the "Guides" while performing a live test.



TRACE FEATURE:

The trace function allows a reference trace to be stored on the screen and appears along with the graticule behind the live spot. This allows


the operator to readily compare the live data with the reference calibration.

"LOOP" FEATURE: "Loop" is a convenient way of capturing a short live repetitive signal and then optimising the instrument settings through real time adjustments of the Phase, Gain, Balance, Filters and Display Configuration in order to simplify the task of optimising the parameters.

The "Loop" function is excellent for calibration set up especially for setting the filters for Rotary and Dual Frequency mix.


ADDITIONAL FEATURES AVAILABLE ON THE AEROCHECK+

DUAL FREQUENCY FEATURE: At different frequencies, different signal indications (e.g. lift off and defect) have a different relative phase and amplitude response. By means of Phase Rotation and Gain change of the X Y signal components one of these indications can be manipulated to be almost identical in phase and amplitude as the other and then by subtraction (mixing), the unwanted component is minimised, giving an improved detection of the required signal.



AUTO-MIX FEATURE: A dual frequency mix exploits the phase and sensitivity change between two different types of indication to suppress one and enhance the other.

Auto-mix simplifies the sometimes complex procedure of mixing two different frequency signals and can be achieved on the AeroCheck+ through a series of easy steps. Once set up, the Auto-mix itself is as simple as pressing one key.



CONDUCTIVITY MEASUREMENT: Many of the Aerospace procedures require that Conductivity Measurement is available on the designated Eddy Current Flaw Detector.

When connecting the Conductivity Probe, the AEROCHECK+ auto-detects the probe and seamlessly switches into conductivity mode. Removal of the probe switches the instrument back to flaw detection mode.

NB: The Conductivity Measurement Option is available through the purchase of the KACON001 KIT.



Both the AeroCheck2 and AeroCheck+ are supplied with a standard "Two-Year Manufacturer Warranty".

This covers all components of the Instruments and only excludes customer damage or misuse.

The "Two-Year Warranty" can be extended to "Five Years" through purchase of "ETHERCover" Extended Warranty Protection.



SPECIFIC	AHONS	AEROCHECK2	AEROCHECK+		
Probe	Connectors	12 Way Lemo 2b (Absolute, Bridge and Reflection) and Connection Lemo 00 (for single element absolute probes).	Simultaneous probe operation possible using Lemo 12 way and Lemo 00.		
	Rotary 600-3000 rpm - ETher Mercury Drive (Rohmann MR3, SR1 and SR2 Drive (sp		pecial adapter needed)		
Frequency		Single Freq. = 10Hz – 20MHz with range variable resolution.	Dual Freq. = 10Hz - 12.8MHz & Mix -18 to +18dB on output		
Gain	Overall Input Drive Max X/Y Ratio	-18 to + 104dB, 0.1, 1 and 6dB steps (2 0dB or 12dB 0dB, 6dB and 10dB (0dB reference 1m +/-100.0 dB			
Phase	Range Auto Phase	0.0-359.9°, 0.1° steps Allows phase angle to be automaticall	y set to a pre set angle		
Filters	Normal High Pass Normal Low Pass	DC to 2kHz or Low Pass Filter, which e variable adaptive balance drift compe 1Hz to 2kHz or a quarter of the lowest in 1 Hz steps.	ver is the lower in 1 Hz steps. Plus nsation 0.01 - 0.5 Hz (6 steps).		
Balance	Manual Automatic	14 internal balance loads; 2.2μH, 5.0μ 8.2μH, 12μH, 15μH, 18μH, 22μH, 30μl Optimised balance load selection.			
Alarms	Box Sector Output	Fully configurable, Freeze, Tone or Vis Fully configurable, Freeze, Tone or Vis Open collector transistor (32v dc at 10	ual.		
Display	Type Viewable Area Resolutiion Flip	5.7" (145mm), 18 bit Colour, daylight readable. 115.2mm (Horizontal) x 86.4mm (Vertical) 640 x 480 pixels Manual or automatic screen orrientation change to enable left or right handed use.			
	Colour Schemes Configurable Screen Display Modes	User configurable Dark, Bright and Bla Full Screen, Single, Dual Spot or Dual I and function e.g. XY, Timebase, Water Spot, Time base (0.1-20 seconds x 1-2 Waterfall and Meter with peak hold an	Pane with variable size and location fall and Meter. 00 sweeps and up to 55 seconds), nd % readout.		
	Offset Digital Spot Position Readout	None, Grid (4 sizes 5, 10, 15 and 20% 20% FSH) Spot Position: Y =-50 to +50, X =-65 to Display in X,Y or R,0 Display of all settings in Legacy Format	+65%		
Removable Data Storage	Summary Setup Storage Stored Screen Shots Record Replay	micro SD up to 32GB, holding over 10, micro SD up to 32GB, holding over 10, Comprehensive Record Replay and Sto Real-time recording of trace data and PC up to 164 seconds	000 screen shots rage		
Outputs	PC Connectivity Digital Volt Free Alarm VGA	USB (Full PC remote control plus Real On Lemo 12 way Open collector trans Full 15 way VGA output			
Languages	VOA	English, French, Spanish, Italian, Portu Turkish, Czech, Norwegian	iguese, Russian, Japanese, Chinese,		
Verification		The system includes on delivery a 2 ye			
Level Power On Self		detailed functional check and calibrati The system performs a self test on sta			
Test	Enternal	sd ram, accelerometer, Micro SD card,	, LCD screen buffer.		
Power	External Battery Running Time Charging Time	100-240 v 50-60Hz 30 Watts Internal 7.2V nominal @ 3100mAh = 2 Up to 8 hours with a 2MHz Pencil Prol with a Rotary Drive at 3000rpm 50% d 2.5 hrs. charge time, Simultaneous ch	oe 30% Back Light and up to 6 hours luty cycle.		
Physical	Weight Size (w x h x d) Material Operating Temp	1.2 kg, 2.7 lbs. 237.5mm x 144mm x 52mm / 9.4" x 5 Aluminium alloy Mg Si 0.5 powder-coa -20 to +60 °C	.7" x 2.1"		
	Storage Temp IP Rating	Storage for up to 12 months -20 to +3.	5 °C Nominal +20 °C		

ADVANCED FEATURES

Advanced	Guides	Create and display a slide show
Features		containing instructions, tutorials and
		procedures using Microsoft
		PowerPoint.
	Attachments	Screenshots and Data Recordings are
		saved in a folder with the name of the
		Settings.
	Loop	Capture a live repetitive signal and
		then optimise the instrument settings
		(Phase, Gain, Filters) to simplify
		optimising the parameters
	Trace	Allows a calibration reference signal
		to be stored on the screen and then
		compared with the live signal
	Data Output	Real-time post processed over USB at
		8kHz overall for all 3 data pairs (X, Y
		and Mix) with DLL for embedding
		functionality into software.

CONDUCTIVITY SPECIFICATION (AEROCHECK+ ONLY)

Frequency	One frequency only 60kHz standard (choice of 120, 240 and 480kHz)		
Acccuracy	0.5%-10% IACS better than +/-0.05% IACS 10%-25% IACS better than +/-0.25% IACS 25%-60% IACS better than +/-0.5% IACS 60%-110% IACS better than +/-1% IACS Lift Off corrected to 1.0mm No temperature compensation All Errors at 90% Confidence Level		
Resolution	3 decimal points max Auto Resolution Mode AutoS = Legacy Instrument, Auto = SigmaCheck		

EQUIPMENT KITS

STANDARD AEROCHECK SERIES KITS

IAER003 Instrument, AeroCheck2, Single Frequency (20Hz-20MHz), Hand Held Portable Flaw Detector, Software + Manual on USB Stick IAER002 Instrument, AeroCheck+, Dual Frequency (10Hz-12.8MHz) Hand Held, Portable Flaw Detector, Software + Manual on USB Stick, with Rotary & Conductivity at 60kHz Functionality

AWEL002 AeroCheck Power Adapter + Input Plugs (UK, EU, US & Australia)

AWEL003 Adjustable Shoulder Strap, Padded with Quick-Release AC006 Instrument Soft Carry Case

A090 USB Cable, A to MIN B

40463 Quick Reference Card

ALLCX-M02-015A Lead, Lemo 00 to Microdot, 1.5m (Absolute) ALL12-L04-015R Lead, Lemo 12-Way - Lemo 4-Way (Reflection)

OPTIONAL ACCESSORIES

AAER002 Hard Transit Case

AAER004 Protective Splash Proof Cover (WeldCheck2, WeldCheck+, AeroCheck2, AeroCheck+)

AWEL006 External, 8 x AA Battery Holder with On/Off Switch

AWEL008 In car Power Adapter ALL12-L04-015R Lead, Lemo 12-Way - Lemo 4-Way, 1.5m (Reflection)

ALL12-L04-015B Lead, Lemo 12-Way - Lemo 4-Way, 1.5m (Bridge)
ALLCX-M02-015A Lead, Lemo 00 to Microdot, 1.5m (Absolute)
ALLCX-B02-015A Lead, Lemo 00 to BNC, 1.5m (Absolute)

ARD002 Mercury (mini) Rotary Drive

ALL12-L12-020M Lead to connect Mercury (mini - ARD002) Rotary Drive, Lemo 12-Way, 2m

ALL12-F08-020ETH Adapter, lead to connect Rohmann Rotary Drive MR3, SR1 and SR2, Lemo 12-Way, 2m.

40470 Tripod Bracket To fit 1/4" Camera Tripod Mount with Male Screw

PROBE KITS

KASUR001 KIT Surface Inspection (4 probes, lead and Al and Fe Test Block)

KASUBS001 KIT Sub Surface Inspection, Low Frequency (2 probes, lead and test piece)

KAROT001 KIT Mercury Rotary Drive and Cable Only
KACON001 KIT Conductivity Kit (Probe, Calibration and Cable) (AEROCHECK+ only)

